# Phase II MS4 Annual Report

For the Town of



Stormwater Management Program Year 4

(January 1, 2022 – December 31, 2022)
Permit Authorization Number: TXR040565



## **Texas Commission on Environmental Quality**

March 2023

Prepared By



5237 N. Riverside Drive, Suite 100 Fort Worth, Texas 76137 (817) 336-5773

**CPP 20013** 



history, etc.).

Permittee conducted an annual review of its SWMP in

conjunction with preparation of the annual report.

### Phase II MS4 Annual Report Form **TPDES General Permit Number TXR040000**

#### A. General Information

<u>Authorization Number</u>: TXR040565

Reporting Year: 4							
Annual Report Year: Calendar Year							
Beginning and End Dates: January 1, 2022 – December 31, 2022	2						
MS4 Operator Level: Level 1							
Name of MS4/Permittee: Town of Copper Canyon							
Contact Name: Ms. Donna Welsh, Town Administrator							
Telephone Number: 940-241-2677							
Mailing Address: 400 Woodland Drive Copper Canyon, TX 75077							
Email Address: townadministrator@coppercanyon-tx.org							
A copy of the annual report was submitted to the TCEQ Region.							
Yes No							
Region the annual report was submitted to: TCEQ Region 4.							
<ul> <li>B. Status of Compliance with the MS4 GP and SWMP (Part IV Section B.2(a))</li> <li>1. Provide information on the status of complying with permit conditions: (TXR040000 Part IV.B.2)</li> </ul>							
Yes No Explain							
Permittee is currently in compliance with the SWMP as submitted to and approved by the TCEQ.	×		BMPs have been met or progress has been made towards the goal.				
Permittee is currently in compliance with recordkeeping and reporting requirements.  Report is being submitted for Year 3, 2021.							
Permittee meets the eligibility requirements of the permit (e.g., TMDL requirements, Edward Aquifer limitations, compliance							

×

permit.

SWMP.

Copper Canyon reviewed and proposed changes to the



2. Provide a general assessment of the appropriateness of the selected BMPs. Use table below or attach a summary, as appropriate:

мсм	ВМР	BMP is appropriate for reducing the discharge of pollutants in stormwater (yes or no). Explain.
1	Distribute Educational Stormwater Material	Yes, educating the public about stormwater is an important part of reducing pollution that enters into stormwater runoff.
1	Post SWMP and Annual Reports	Yes, educating citizens about the program raises awareness of everyday stormwater issues that can be easily remedied.
1	Volunteer Cleanup Activities	Yes, educating and involving the public can help raise awareness about stormwater pollution.
2	Illicit Discharge Ordinance	Yes, regulating and enforcing illicit discharges is important in reducing pollution.
2	Dry Weather Screening	Yes, visually inspecting Town outfalls can lead to the detection of illicit discharges and allows for periodic monitoring.
2	Storm Sewer Map	Yes, being able to easily identify the source of illicit discharges is vital to protecting stormwater quality.
2	Education and Training on Illicit Discharges	Yes, educating the Town staff on identifying and taking corrective actions can eliminate future illicit discharges.
3	Erosion and Sediment Control Ordinance	Yes, by allowing the Town to enforce erosion and sediment control on construction sites, pollutants from stormwater runoff are reduced.
3	Construction Site SWPPP Review	Yes, requiring contractors and developers to submit a SWPPP for review ensures appropriate erosion and sediment controls for construction sites.
3	Construction Site Inspections	Yes, performing the site inspections will ensure proper installation and maintenance of erosion and sediment controls and reduce transport of sediment.
3	Construction Stormwater Training	Yes, stormwater pollution can reduce by properly training staff to identify, report, and correct improper erosion control practices on construction sites.
3	Contractor Comment	Yes, providing a mechanism for contractors to comment about stormwater concerns allows for the Town to address comments ensuring construction requirements are met.
4	Post-Construction Stormwater Requirement	Yes, allows the Town to enforce post-construction requirements, reducing the amount of pollution that might enter the storm drain from runoff.
5	Appropriate Stormwater Pollution Prevention Controls	Yes, determining pollution prevention and good housekeeping practices can reduce stormwater pollution from municipal activities.
5	Properly Dispose of Waste	Yes, properly of disposing of municipal waste can help reduce pollution at Town facilities.
5	Contractor Requirements and Oversight	Yes, the contractual requirements ensure that contractors are using appropriate control measures and standard operating procedures to reduce stormwater pollution when working within the MS4.
5	Municipal Employee Training Program	Yes, the program identifies possible pollutants and remediation to limit or prevent pollutant runoff.



3. Describe progress towards achieving the goal of reducing the discharge of pollutants to the maximum extent practicable. If no progress was made or the BMP did not result in a reduction in pollutants, provide an explanation. Use the table or attach a narrative description as appropriate.

мсм	ВМР	Information Used	Quantity	Units	Does BMP Demonstrate a Direct Reduction in Pollutants? (yes or no, explain)
1	Distribute Stormwater Educational Material	Research Educational Information	1	Event	Yes, providing stormwater information raises citizens awareness of stormwater pollution and what can be done to reduce pollution.
1	Post SWMP and Annual Reports	SWMP and Report	2	Reports posted	No, however educating the public about the program can educate residents on how Copper Canyon prevents stormwater pollution.
1	Volunteer Cleanup Activities	Cleanup Events	3	Clean up Events	Yes, involving the public to clean up litter can directly reduce debris from entering local waterways.
2	Illicit Discharge Ordinance	Potential Illicit Discharges Inspected	100%	Potential Illicit Discharges	No, however, creating regulations that govern illegal dumping and illicit discharges can prevent pollutants from entering storm drains.
2	Dry Weather Screening	Outfalls Inspected	37	Outfalls	Yes, it can result in a direct reduction of pollutants if an illicit discharge is found.
2	Storm Sewer Map	Outfalls Mapped	37	Outfalls	No, however, the BMP allows staff to easily track and respond to illicit discharges.
2	Education and Training on Illicit Discharges	Training	1	Attendee	No, however, providing educational information allows the staff to identify and take corrective actions on illicit discharges.
3	Erosion and Sediment Control Ordinance	Construction Site Inspected	100%	Construction Sites	No, however, creating regulations that govern practices on construction sites reduces the amount of pollution in the storm drains and receiving waterbodies.
3	Construction Site SWPPP Review	SWPPP Reviewed	100%	Construction Plan Reviews	No, but it is important the Town have proper review procedures to ensure that construction sites are enacting appropriate pollutant reducing BMPs.
3	Construction Site Inspections	Construction Site Inspected	100%	Construction Sites	No, however, it is important for the Town to have proper inspection procedures to ensure the construction sites are complying with the Town's Erosion and Sediment Control Ordinance.



MCM	ВМР	Information Used	Quantity	Units	Does BMP Demonstrate a Direct Reduction in Pollutants? (yes or no, explain)
3	Construction Stormwater Training	Training	1	Attendee	No, however, it is important that current procedures be updated to ensure construction inspections are conducted properly.
3	Contractor Comment	Contractor Comments Address	0	Comments	Yes, providing a mechanism for residents to comment about stormwater concerns allows for the Town to address comments ensuring construction requirements are met.
4	Post-Construction Stormwater Requirement	Post- Construction Inspections	100%	Inspections	No, however, requiring developers to install post construction runoff control measures reduction long-term pollution from the site.
4	Long-Term Maintenance of Post-Construction BMPs	Prepare Draft	1	Draft	No, however, developing long-term operation and maintenance requirements can ensure post-construction BMPs will be maintained to the Town's criteria.
5	Appropriate Stormwater Pollution Prevention Controls	Municipal Facility Inspections	0	Inspection	No, however, performing the assessment on municipal facilities identifies possible pollutants and will help develop standard operating procedures to reduce and minimize pollutant discharges.
5	Properly Dispose of Waste	Develop Procedures	1	Trash & Recycling Procedures	No, however, implementing proper waste disposal procedures can reduce pollutants from entering local waterways.
5	Contractor Requirements and Oversight	Develop Contractual Agreements	1	Draft Agreement	No, however, implementing contractual requirements and oversight ensures that MS4-hired contractors are accountable to the MS4's pollution reduction goals.
5	Municipal Employee Training Program	Training	1	Attendee	No, however, training the employees to be cognizant of and report improper stormwater practices can result in pollutant reduction.



4. Provide the measurable goals for each of the MCMs, and an evaluation of the success of the implementation of the measurable goals.

MCM	Measurable Goal	Success
1	Provide brochures to the public at Town facilities. Distribute brochures to at least one Town event each year.	Met Goal. The Town has distributed brochures at the Copper Canyon Cleanup Day on October 1, 2022.
1	Post each Annual Report as it is available and maintain on webpage continuously until end of permit term.	Met Goal. The Town has posted the annual reports on the Town's website.
1	Respond to email comments or questions from public.	Met Goal. The Town is made available to the public to address questions or comments.
1	Advertise the cleanup at least once on the Town's website.	Met Goal. The 3 cleanup events was advertised on the Town's Website.
1	Coordinate at least one annual cleanup event.	Exceeded Goal. The Copper Canyon coordinated 3 cleanup events (Shred Day, Trail Cleanup, and Cleanup Day) for Year 4.
2	Inspect 100% of illicit discharges located or reported.	Met Goal. The Town investigated 100% of complaints or reports received.
2	Provide point on contact to received reports of illicit discharges. Investigate 100% of complaints or reports received.	Met Goal. The Town investigated 100% of complaints or reports received.
2	Visually inspect culvert crossings once per year.	Met Goal. A total of 37 culvert crossings were inspected this year.
2	Annually update the storm drainage system map.	Met Goal. The storm drainage map is currently up to date.
2	Provide annual IDDE training at least once a year for designated Town staff and new hires.	Met Goal. Training was designated for Year 4, but the Town engineer attended stormwater training in Year 3.
3	Inspect 100% of construction sites each year.	Met Goal. The Town inspects 100% of construction sites each year.
3	Inspect 100% of complaints regarding construction sites each year.	Met Goal. The Town inspected 100% of complaints regarding construction sites each year.
3	Administer the construction plan review process for 100% of new regulated construction projects.	Met Goal. The plan review process was administered to 100% new regulated construction projects.
3	Inspect 100% of construction sites each year.	Met Goal. The Town inspects 100% of construction sites each year.



MCM	Measurable Goal	Success
3	Inspect 100% of complaints regarding construction sites each year.	Met Goal. The Town inspects 100% of complaints regarding construction sites each year.
3	Provide annual construction stormwater training at least once a year for designated Town staff and new hires.	Did Not Meet Goal. The Town engineer will attend stormwater training in Year 5.
3	Address 100% of complaints or comments received from construction contractors.	Met Goal. The Town addressed 100% of complaints or comments received from construction contractors.
4	Investigate 100% of post-construction violations or complaints.	Met Goal. Copper Canyon investigate 100% of post-construction violations.
4	Implement maintenance plans for 100% of new owners or operators once post-construction BMPs installed.	Did Not Meet Goal. The Town has drafted maintenance plans and is still in the process of implementing the post-construction maintenance plans.
5	Inspect 100% of municipal operations and maintenance activities each year.	Met Goal. Copper Canyon inspected 100% of municipal operations and maintenance activities.
5	Implement procedures to remove and properly dispose of waste at 100% of municipal facilities.	Met Goal. The Town will implement procedures to remove and properly dispose of waste.
5	Implement contract requirements to 100% of new contractors.	Did Not Meet Goal. The Town drafted contractual requirement agreements for Townhired contractors and is still in the process of developing requirements.
5	Provide annual municipal employee training at least once a year for designated staff and new hires.	Did Not Meet Goal. The Town engineer will attend stormwater training in Year 5.



#### C. Stormwater Data Summary

Provide a summary of the results of information collected and analyzed during the reporting period, including monitoring data used to assess the success of the program at reducing the discharge of pollutants to the MEP.

- Public Reporting & Response Procedures
  - The Town actively encourages, tracks, and responds to residents' observations of illicit discharges. While this does not require Town forces to actively monitor, it allows for more "boots on the ground", more visual coverage, and Town awareness and response.
- Construction Site Inspections and Enforcement
  - This BMP requires Town stormwater personnel to be actively monitoring construction sites for stormwater pollutants.

#### D. Impaired Waterbodies

- Identify weather an impaired water within the permitted area was added to the latest EPA-approved 303(d) list or the Texas Integrated Report of Surface Water Quality for CWA Sections 305(d) and 303(d). List any newly-identified impaired waters below by including the name of the water body and the cause of impairment.
  - Not applicable. Town of Copper Canyon does not have any impaired waterbodies on the TCEQ 2020 303d list.
- If applicable, explain below any activities taken to address the discharge to impaired waterbodies, including any sampling results and a summary of the small MS4's BMPs used to address the pollutant of concern.
  - Not applicable. Town of Copper Canyon does not contain impaired waterbodies listed on the TCEQ 2020 303d list.
- 3. Describe the implementation of targeted controls if the small MS4 discharges to an impaired water body with an approved TMDL.
  - Not applicable. Town of Copper Canyon does not contain impaired waterbodies listed on the TCEQ 2020 303d list.
- 4. Report the benchmark identified by the MS4 and assessment activities:
  - Not applicable. Town of Copper Canyon does not contain impaired waterbodies listed on the TCEQ 2020 303d list.
- 5. Provide an analysis of how the selected BMPs will be effective in contributing to achieving the benchmark.
  - Not applicable. Town of Copper Canyon does not contain impaired waterbodies listed on the TCEQ 2020 303d list.
- 6. If applicable, report on focused BMPs to address impairment for bacteria
  - Not applicable. Town of Copper Canyon does not contain impaired waterbodies listed on the TCEQ 2020 303d list.
- 7. Access the progress to determine BMP's effectiveness in achieving the benchmark.
  - Not applicable. Town of Copper Canyon does not contain impaired waterbodies listed on the TCEQ 2020 303d list.



#### E. Stormwater Activities (Part IV Section B.2. (d))

Describe any stormwater activities the MS4 operator has planned for the next reporting year.

мсм	ВМР	Stormwater Activity	Description/Comments	
1	Distribute Stormwater Educational Material	Provide brochures to the public at Town facilities. Distribute brochures to at least one Town event each year.	The Town will provide brochures to at least one Town event each year.	
1	Post SWMP and Annual Reports to Town Website	Post each annual report as it is available and maintain on webpage continuously until end of permit term.	The Town will continue to post annual reports on the Town's Website.	
1	Post SWMP and Annual Reports to Town Website	Respond to email comments or questions from public.	The Town will be available to respond questions or comments from the public.	
1	Volunteer Cleanup Activities	Advertise the cleanup at least once on the Town's website.	The Town will continue to advertise the cleanup event on the Town's website.	
1	Volunteer Cleanup Activities	Coordinate at least one annual cleanup event.	The Town will coordinate at least one cleanup event each year.	
2	Illicit Discharge Ordinance	Inspect 100% of illicit discharges located or reported.	The Town will inspect 100% of illicit discharges.	
2	Illicit Discharge Ordinance	Provide point of contact to received reports of illicit discharges. Investigate 100% of complaints or reports received.	The Town will investigate 100% of complaints or reports received.	
2	Dry Weather Screening	Visually inspect culvert crossings once per year.	The Town will annually inspect culvert crossings.	
2	Storm Sewer Map	Annually update the storm drainage system map.	The annual storm drainage system map will be updated.	
2	Education and Training on Illicit Discharge	Provide annual IDDE training at least once a year for designated Town staff and new hires.	The Town will provide annual IDDE training at least once a year.	
2	Construction Ordinance	Inspect 100% of construction sites each year.	The Town will continue to inspect 100% of construction sites.	
2	Construction Ordinance	Inspect 100% of complaints regarding construction site each year.	The Town will continue to inspect 100% of complaints regarding construction sites.	



мсм	ВМР	Stormwater Activity	Description/Comments
3	Construction Site SWPPP Review	Administer the construction plan review process for 100% of new regulated construction projects.	The Town will continue to administer the construction plan review process.
3	Construction Site Inspections	Inspect 100% of construction sites each year.	The Town will inspect 100% of construction sites.
3	Construction Site Inspections	Inspect 100% of complaints regarding construction sites each year.	The Town will inspect 100% of complaints regarding construction sites.
3	Construction Stormwater Training	Provide annual construction stormwater training at least once a year for designated Town staff and new hires.	The Town engineer will attend training.
3	Contractor Comment	Address 100% of complaints or comments received from construction contractors.	The Town will address 100% of contractor's complaints or comments.
4	Post-Construction Stormwater Requirement	Investigate 100% of post- construction violations or complaints.	The Town will investigate 100% of post-construction violations.
4	Long-Term Maintenance of Post-Construction BMPs	Implement maintenance plans for 100% of new owners or operators once post- construction BMPs is installed.	The Town will implement maintenance plans for 100% of new owners or operators.
5	Appropriate Stormwater Pollution Prevention Controls	Inspect 100% of municipal operations and maintenance activities each year.	The Town will inspect 100% of municipal operation and maintenance activities.
5	Procedures to Properly Dispose of Waste	Implement procedures to remove and properly dispose of waste at 100% of municipal facilities.	The Town will implement procedures to remove and properly dispose of waste.
5	Contractor Requirements and Oversight	Implement contract requirements to 100% of new contractors.	The Town will implement contract requirements for Town-hired contractors.
5	Municipal Employee Training Program	Provide annual municipal employee training at least once a year for designated staff and new hires.	The Town engineer and staff will attend municipal employee training.



#### F. Stormwater Modifications (Part IV Section B.2.(e))

1. The SWMP and MCM implementation procedures are reviewed each year.
Yes No
<ol><li>Changes have been made or are proposed to the SWMP since the NOI or the last annual report, including changes in response to TCEQ's review.</li></ol>
Yes No
If "Yes" report on changes made to measurable goals and BMPs:
G. Additional BMPs for TMDLs and I-Plans
Provide a description and schedule for implementation of additional BMPs that may be necessary, based on monitoring results, to ensure compliance with applicable TMDLs and implementation plans.
<ul> <li>No additional BMPs are anticipated for the Town of Copper Canyon at this time.</li> </ul>
H. Additional Information (Part IV Section B.2.(g))
1. Is the permittee relying on another entity/ies to satisfy some of its permit obligations?
Yes No
2. a. Is the permittee part of a group sharing a SWMP with other entities?
Yes No
2. b. If 'yes,' is this a system-wide annual report including information for all permittees?
Yes No
I. Construction Activities (Part IV Section B.2.(h-i))
<ol> <li>The number of construction activities that occurred in the jurisdictional area of the MS4 (Large and Small Site Notices submitted by construction site operators).</li> </ol>
2. Does the permittee utilize the optional seventh MCM related to construction?
Yes No



#### 2.b. If 'yes' then provide the following info for this permit year:

The number of municipal construction activities authorized under this general permit	N/A
The total number of acres disturbed for municipal construction projects	N/A

#### J. Certification

I certify under penalty of law that this document and all attachments were prepared under my direction or supervision in accordance with a system designed to assure that qualified personnel properly gathered and evaluated the information submitted. Based on my inquiry of the person or persons who manage the system, or those person directly responsible for gathering the information, the information submitted is, to the best of my knowledge and belief, true, accurate, and complete. I am aware that there are significant penalties for submitting false information, including the possibility of fine and imprisonment for knowing violations.

Name: Donna Welsh	Title: Town Administrator
Signature:	Date:
Town of Copper Canyon MS4	



# COPPER CANYON STORMWATER MANAGEMENT PROGRAM **ANNUAL REPORT FORM**

MCM:		Public Education, Outreach, and Involvement				
ВМ	P Title:	Distribute Stormwater Educational Material				
Responsible Department:		Town Administrator				
Ме	asurable Goal:	<u>Year 4</u> — Provide brochures to the public at Town facilities. Distribute brochures to at least one Town event each year.				
1.	Was the measurable goal accom (a) If so, explain what was done	to accomplish the measurable		No 🗆		
	The Town distributed stormwater hall also has two lawn and garde			r 1, 2022. Town		
	(b) If not, why was the measurab	ole goal not accomplished?				
2.	Was this BMP appropriate to me	et the intended MCM(s)?	Yes ⊠	No □		
3.	Was this BMP considered to be so (a) Please explain.	uccessful?	Yes ⊠	No □		
	It is important to educate resident pollution. Developing and implem with the MS4 permit in reducing s	nenting the program demonstro	•			
4.	Are any changes to this BMP reco	ommended for the next	Yes □	No ⊠		
	(a) If so, please explain.					
5	Will a Notice of Change (NOC) h	ne issued for this BMP?	Yes 🗆	No ⊠		





# Water Efficient Lawn Care for North Texas

Is the green in your lawn, in your weeds or in your grass? Do you have brown circles or spots in your yard? Proper lawn care is a key component to a healthy lawn. Basic lawn maintenance practices, in conjunction with the selection of the right turf grass, can improve the health, longevity and value of your landscape while utilizing less water, fertilizer and pesticides. Healthy lawns offer a variety of advantages for the home. They not only add aesthetic value, but also provide

erosion control, temperature control and a usable outdoor space. But many times, they also tend to be over-watered, over-fertilized or over-applied with pesticides, which can have detrimental effects on our water resources and the overall health of the landscape. By incorporating best management practices and selecting the right turfgrass for your specific needs, you have the potential to drastically reduce water and chemical use, while saving precious time and money!

## **Turfgrass Selection**

When selecting a new turfgrass, there are important factors to take into consideration. In areas that receive less than 5 hours of sunlight, turfgrass is not a sustainable solution. Think outside your turf box and consider shade gardening in situations like this. Certain turfgrasses, like Bermudagrass and Zoysiagrass, handle foot traffic from kids and pets better than St. Augustinegrass and Buffalograss. Some turfgrasses have higher water needs than others, so choosing the right grass may save water and money.



	Bermudagrass	Buffalograss	St. Augustinegrass	Zoysiagrass
Minimum Light Requirement	6-8 Hours	7-8 Hours	5-6 Hours	5-8 Hours
Shade Tolerance	Low to Very Low	Very Low	High	High to Moderate
Water Requirement	Moderate to Low	Very Low	Moderate	Moderate
Wearability (foot traffic, pets etc.)	High	Low	Low	High to Moderate
Disease Potential	Moderate to Low	Low	High (in shade)	Moderate to Low
Mowing Frequency	3-7 Days	Infrequent	5-7 Days	5-10 Days
Mowing Height	1-2.5 Inches	3-8 Inches	2.5-3.5 Inches	1-3 Inches

## Irrigating an Established Lawn

#### Remember


irrigation systems (sprinkler systems) are designed to supplement the lack of rainfall. If you want to have a more sustainable lawn, you need to irrigate less often and deeper rather than more often on shorter intervals.



Visit WaterMyYard.org for weekly advice on when and how much to water.

- Water without creating runoff. \*See "Cycle and Soak Method"
- · Check your irrigation system monthly for problems.
- Water only when needed, not just because it's your day to water.
- Watering in the winter is not usually necessary unless it is unusually dry.

## Cycle and Soak Method



Irrigation controller box


Some irrigation systems apply water faster than the ground will absorb. This is especially true in lawn areas with compacted clay soil. To avoid water running off the landscape into the street, you may need to run these stations several short times instead of one long time. Use cycle and soak method to:

- 1. Determine how long to run each zone. (see 'Catch Can Test')
- Water each station in 2 or 3 short cycles instead of 1 long cycle by setting several start times.
- Set multiple start times 30 to 60 minutes after last station runs to allow water to soak into soil between cycles.

Most irrigation controllers have a way to set different start times. If you have trouble programming your controller, visit the irrigation controller company's web site or contact their customer service for instructions for cycle and soak. Some newer controllers have a cycle and soak setting, so this may be a good time to upgrade your irrigation controller.

During the active growing season, usually March-October, it's generally better to water your lawn after 6:00 p.m. and before 10:00 a.m. to slow evaporation rates.

## Conducting a Catch Can Test



This grid shows placement of catch cans in relation to a sprinkler head.



A catch can test is used to determine how long to run an irrigation system or hose-end sprinkler and how well the water is distributed over the landscape. The root zone (where water and nutrient absorbing roots grow) is typically 6 inches deep in clay soil. Usually 1 inch of water will fill this root zone, but in many cases, irrigation systems apply water faster than the ground can absorb. During a summer drought with high temperatures, the water requirement may be higher. Each type of sprinkler (spray, rotors, multi-stream rotor, drip) applies water at different rates; therefore, a catch can test is essential to determine the run time and efficiency of the system. Follow the steps below to determine the runtime of your irrigation system:

- 1. Place 5 to 9 catch cans (tuna or cat food cans work great) in each irrigation zone or station.
- To determine how much water is applied to each area, run each zone with spray nozzles for 5 minutes; run 10-15 minutes for zones with rotors. Measure the amount of water in each catch can at the end of the specified time.
- 3. To determine run time (time each station should run), use this example: if there is ¼ inch of water in each catch can after running for 5 minutes, to apply 1 inch of water, set the run time for 20 minutes (this is just an example; your measurements could vary greatly). Some irrigation systems apply water faster than the ground will absorb 1 inch of the water. To avoid water running off the landscape into the street, you may need to run these stations several short times instead of one long time. With this example, set the controller to run 10 minutes 2 times. (See 'Cycle and Soak' and 'Aerate Lawn Area' for more ideas.)
- If the water levels in the catch cans are equal or near equal, your irrigation system is working efficiently (distributing water evenly).
- Test each zone. Water application and distribution can vary by zone.

## **Mowing Tips**



Make sure all of your equipment is in top-notch condition for clean cuts and better performance.

- When mowing, remove no more than 1/3 of your lawn's height (leaf blade.) This may occur weekly or more often during the growing season and less frequently at other times of the year, depending on your turgrass species.
- Raise your mower. A slightly taller leaf blade helps shade the soil holding moisture. (heights vary per turf species)
- Don't bag your grass clippings! Mulching your grass clippings in place provides water and nutrients back to your lawn.
- Change your mowing pattern regularly to prevent ruts or irregular growth patterns.
- Aerating reduces compaction of heavy clay soils. Compacted soils contain less oxygen, which is critical for root growth.
   Aerate when the lawn is actively growing. May, June and September are good aerating months.

## Reel vs. Rotary Mowers

#### **Reel Mower**

The blades of a reel mower spin vertically (north to south) and use a spinning scissoring action to cut the grass. The scissor-like cut of a sharp reel mower is healthier for the lawn; however, twigs and other debris can stop the reel mower. Reel mowers should be used on sports type Bermudagrass and some fine-blade Zoysiagrass.



Reel mower

#### **Rotary Mower**

The single blade of a rotary mower spins horizontally (east to west) and uses more of a tearing action to cut the grass. Rotary mowers are typically used on Bermudagrass, St. Augustinegrass and medium-blade Zoysiagrass.



Rotary Mower

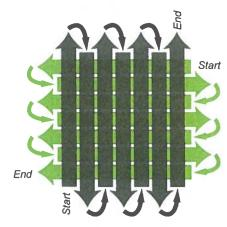
#### **Fertilization**

An important first step to fertilizing your lawn is to test your soil to determine what fertilizer is best for your lawn. Testing your soil through AgriLife is inexpensive and can help you determine what nutrients you actually need. North Texas soils may already have enough phosphorous and potassium, so a fertilizer that provides only nitrogen might be the best choice.



When purchasing fertilizer, the three numbers on the bag represent Nitrogen, Phosphorus and Potassium ratios. A well-balanced general fertilizer has a 4-1-2 ratio of nutrients. However, North Texas soils are commonly very high in potassium. Fertilizers that contain primarily nitrogen (like 21-0-0) and little to no phosphorous or potassium are often sufficient for our soils. Select a fertilizer that has slow release nitrogen. This information can be found on the back of your fertilizer bag. The fertilizers and other chemicals you apply to your landscape which go unused have the potential to leach out or wash away, wasting your money and polluting our stormwater. Fertilizer should only be applied to actively growing plant material for this reason. When applying your fertilizer, is it important to follow the label closely for safety protocols and application rates.

One recommended practice is to apply your fertilizer with a spreader at half the application rate in the first pass. Then, apply the remainder on a second perpendicular pass in a checker board pattern to ensure you do not miss any areas of your lawn. Missing areas could result in a striped pattern (example: If your fertilizer calls for you to set your spreader at an 8, set it at a 4 and apply back and forth in one direction and then again in the perpendicular direction. This provides the proper application rate with less of a chance of missed areas.)



Fertilizer spreader distribution pattern

#### Weeds

A weed is simply an unwanted plant or a plant growing out of place. There are different categories of weeds and proper identification helps determine the proper treatment. Herbicide treatments should always be applied per manufacturers' labeled instructions and only for the weeds you have present. Caution should be taken when applying chemicals around trees. Over applying can cause increased pollution of stormwater runoff.

#### **Treatments**

There are different categories of weed treatments. Understanding their purpose and applying them properly should be taken very seriously.

**Non-Selective** weed treatments are not selective of what they kill so caution should be taken to not spray the leaves of desired plants.

**Selective** weed treatments are specific as to what type of plant they will kill; however, caution should still be taken to not spray desired plants that the chemical may still affect.

**Post-Emergent** weed treatments are used to treat weeds that are already present. Apply per label instructions when weeds are green and actively growing.

**Pre-Emergent** weed treatments are used to stop weeds before they ever emerge from the soil; they are used to treat annual weeds. Apply pre-emergents around late September for winter weeds and around early March for summer weeds. Most pre-emergents control grassy annual weeds but might not be effective againt broadleaf weeds. As always, follow label instructions.



## Weed Identification



**Broadleaf** weeds have wider leaves with netted veins and can be identified by distinct leaf shapes depending on the species.



**Grassy** weeds have narrow leaves with parallel veins and round hollow stems. Seedlings can be difficult to identify, but most have similar control methods.



**Sedges** have narrow leaves and can look very similar to grasses, but can be easily identified by their triangular, solid stems. Sedges are also generally perennial which can affect their treatment options.

For more help identifying problem weeds in your lawn or landscape, visit us online.

aggieturf.tamu.edu/turfgrass-weeds/



# Composting 101

ur "trash" or Municipal Solid Waste (MSW) is made up of a variety of materials that Texans throw away once used or consumed to some degree. The EPA estimates up to 30 percent of what ends up in the landfills is food scrap or yard waste that could and should be composted. Composting at home is now as important as ever due to growing population and limited land available for new landfills.

## What is Composting

Composting is the process of combining organic waste (from plants) in proper ratios into piles, rows, or bins to accelerate their natural breakdown. After being allowed to cure, the result is a stable, soil-like, earthy smelling, dark brown to black material called humus. The finished product is one of the best soil

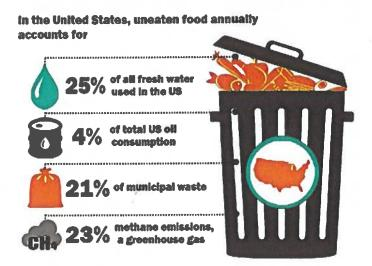
amendments you can find, and plants love it! Composting is not a new process, but an important practice that's been common in civilizations all over the world for thousands of years. Many of America's founding fathers composted, including our first president, George Washington.

# WHAT IS MUNICIPAL SOLID WASTE (MSW)?



Infographic by the Environmental Protection Agency

#### FOOD WASTE AFFECTS THE ENVIRONMENT



Uneaten food is worth an estimated



Infographic by the State of Texas Alliance for Recycling

## Where to Compost

#### **Check first**

Familiarize yourself with local regulations pertaining to composting. Your municipality may have a setback ordinance.

#### **Locate conveniently**

Make sure your composting area is easy to access and close to a water source.

#### Level it

Always compost on level ground with good drainage. Some moisture is good, but too much water is bad; it causes anaerobic conditions.

DO NOT place your compost pile directly against wooden buildings, fences, or trees, as any wood in contact with compost will decay.

## Why Compost?

Composting improves soil quality and nutrition. Benefits include:

- Improved soil texture and aeration;
- · Improved drainage and nutrient availability in clay soil;
- · Water loss prevention and nutrient leaching in sandy soils.

Soils also require less fertilizer when compost is added because it holds moisture, which saves water AND money!

## S.M.A.R.T. Composting .....

Although there are many ways to successfully produce compost, one of our favorite techniques is the Berkeley method, also known as "hot" composting. The steps are easy to remember with this helpful acronym.

## Size

Size matters when trying to get your compost pile "hot." Collect materials until you have about a 4' by 4' pile. A smaller pile works, too; it just might not get as hot and might take a little bit longer.

## Moisture

When building or turning your pile, be sure to add water evenly throughout and in-between layers to achieve even moisture. Adding water to the top of a pile often leaves some areas too wet and others too dry. Maintain the moisture in your compost pile so it stays as wet as a damp sponge. If you take a big handful of your material and squeeze hard, only a couple of drops of water should drip out. Any wetter and you might start to develop stinky or anaerobic conditions. Rainwater is best when you have it, but tap water works, too!

#### Aeration

The microorganisms in your pile that break everything down prefer an oxygen rich environment. That's why aeration might be the most important factor to successful composting. By turning your pile regularly, you provide much needed oxygen and redistribute beneficial bacteria, fungi, and other organisms. Aerating also helps to maintain equal moisture and carbon to nitrogen ratios throughout your pile. In most cases, the more you turn your pile, the quicker you achieve finished compost!

## Ratios

Your C to N ratio (Carbon to Nitrogen) is important to finding a balance between our browns (materials higher in carbon) and our greens (materials higher in nitrogen) when composting. If you add too many browns, like wood chips, sawdust, or paper, you might not achieve the higher temperatures for rapid decomposition and could most likely be left with larger materials in your end product.

On the other hand, too many greens (materials higher in nitrogen), like coffee grounds or vegetable scraps, could cause temperatures that quickly rise to levels in which the important microorganisms cannot thrive, eventually slowing the composting process. A ratio of two-parts "brown" to one-part "green" by volume is ideal. One way to achieve this is to layer browns and greens while building your pile in a lasagna-type recipe, adding roughly twice as much brown material on top of a layer of green.

#### **T**emperature

Heat is also very important in rapid composting and is supplied by the respiration of the beneficial microorganisms that break down the organic material. To prevent heat loss and allow for the build up of heat, a minimum volume of 3' by 3' by 3' of material is recommended. Decomposing microorganisms function best at about 135° -165°F, and a good pile will maintain itself at about that temperature range between turnings. A probe compost thermometer is a great way to measure accurately. If temperatures get much higher than 165, it will be too hot and can rapidly cool as some decomposers begin to die off.

# What to compost

## Browns (higher in carbon)

Dry leaves
Aged hay
Cardboard egg cartons
Newspaper
Chipped wood
Dried grass
Paper towels
Shredded paper
Coffee filters
Sawdust
Pine Needles

#### **Greens (high in nitrogen)**

Vegetable scraps
Fruit peels/rinds
Coffee grounds
Tea grounds/leaves
Houseplants
Spent flowers
Manure herbivores
Alfalfa meal or hay
Weeds that haven't gone to seed
Green plant prunings
Bone meal
Hair
Feathers
Fresh grass clippings

#### What to avoid



Avoid adding these materials to a backyard bin or pile:

- Meat, bones, fish or dairy products
- Grease or oil
- Weed or grass seeds
- Pest or disease infected or infested plant material

## Using your compost


In a new landscape, flower bed, or garden; mix up to 2" of finished compost into the top 6" of soil.

For yearly lawn maintenance, apply 1/4" -1/2" of screened compost as a top dressing in early spring.

In established beds, apply up to 1/2" of compost once a year as a top-dressing in addition to your favorite natural mulch, maintaining 2"-4" of total mulch layer.

Utilize a 50/50 mix of sifted compost and sand to fill in low spots or bare spots in your landscape to improve drainage and reduce erosion.

For those who garden in pots, compost can be a useful component of your potting mix. A mix of equal parts compost, topsoil and sand works well for most plants.



## Compost Troubleshooting

Symptom	Problem	Solution
Pile is wet and smells like rancid butter, vinegar or rotten eggs.	Not enough air or too much nitrogen or too wet.	Turn pile and add straw or wood chips. Improve drainage.
Pile does not heat up.	Pile is too small or too dry.	Make pile larger or provide insulation; add water while turning.
Pile is damp and sweet smelling, but will not heat up.	Not enough nitrogen.	Add nitrogen: mix in grass clippings, food scraps, coffee grounds.
Pile is attracting animals.	Pile contains meat or dairy products or food scraps are not covered well.	Enclose pile in 1/4" hardware cloth; cover food with brown materials: wood chips / leaves.





17360 Coit Rd., Dallas, TX 75252 wateruniversity.tamu.edu

Developed in cooperation with the Water Efficiency Network of North Texas

This publication cannot be reproduced without written consent from Texas A&M AgriLife Water University



# COPPER CANYON STORMWATER MANAGEMENT PROGRAM TEXAS **ANNUAL REPORT FORM**

MCM: BMP Title:		Public Education, Outreach, and Involvement  Post SWMP and Annual Report				
Ме	asurable Goal:	Year 4 — Post each annual report as it is available and maintain on webpage continuously until end of permit term. Respond to email comments or questions from public.				
1.	Was the measurable goal accom (a) If so, explain what was done Annual reports for the stormwate	to accomplish the measurable		No □ vn's website.		
	The Town did not receive any qu	estions or comments about the p	orogram for Year	4.		
	(b) If not, why was the measurab	able goal not accomplished?				
2.	Was this BMP appropriate to me	eet the intended MCM(s)?	Yes ⊠	No □		
3.	Was this BMP considered to be s (a) Please explain.	successful?	Yes ⊠	No □		
	It is important to educate resident pollution. Developing and implement with the MS4 permit in reducing	nenting the program demonstro				
4.	Are any changes to this BMP recopermit term?	ommended for the next	Yes □	No ⊠		
	(a) If so, please explain.					
5.	Will a Notice of Change (NOC)	be issued for this BMP?	Yes □	No ⊠		



# COPPER CANYON STORMWATER MANAGEMENT PROGRAM **ANNUAL REPORT FORM**

MCM:		Public Education, Outreach, and Involvement				
ВМ	P Title:	Volunteer Cleanup Activities				
Responsible Department:		Town Administrator				
Me	asurable Goal:	Year 4 — Advertise the cleanup at least once on the Town's website. Coordinate at least one annual cleanup event.				
1.	Was the measurable goal accomp (a) If so, explain what was done to The Town of Copper Canyon sched 5.21.2022, and Cleanup Day 11.1 flammables/cylinders, 45 lbs of co fertilizers, 121 lbs of ewaste, 1900 1109 lbs of used electronics, 111 l latex.  (b) If not, why was the measurable	accomplish the measurable god luled a 3 clean up events (Shred .2022) The Town-wide cleanup rrosives, 25 lbs of oxidizers, 45 0 lbs of automotive fluids, 52 lb bs of CFLs & Mercury containing	d Day 5.14.2022 event collected 0 lbs of pesticid s of oil filters, 12	983 lbs of es, herbicides, 200 lbs of paint,		
2.	Was this BMP appropriate to mee	t the intended MCM(s)?	Yes ⊠	No □		
3.	Was this BMP considered to be suc (a) Please explain.	ccessful?	Yes ⊠	No □		
	The Clean-up Event reduces the an system. Educating and involving the					
4.	Are any changes to this BMP reconterm?	nmended for the next permit	Yes □	No ⊠		
	(a) If so, please explain.					
5.	Will a Notice of Change (NOC) be	e issued for this BMP?	Yes □	No ⊠		



Published on Copper Canyon, TX (<a href="https://www.coppercanyon-tx.org">https://www.coppercanyon-tx.org</a>)

Home > Tomorrow!!!!!! Copper Canyon Shred Day


## Tomorrow!!!!!! Copper Canyon Shred Day



Last Spring Copper Canyon added an additional Shred Day. We are offering it again this year on Saturday, May 14th, Town Hall, from 8:00am to 12:00pm.

Source URL: https://www.coppercanyon-tx.org/home/news/tomorrow-copper-canyon-shred-day

# COPPER CANYON 2022 SPRING TRAIL CLEANUP



WHEN:

SAT MAY 21<sup>ST</sup>

9:00 AM TO 1:00 PM

**RAIN DATE:** 

**SUN MAY 22ND** 

9:00 AM to 1:00 PM

WHERE:

**NEW PARKING PAD @ 2499 TUNNEL** 

(PLEASE SIGN IN)

PLAN TO BRING GLOVES, CHAIN SAWS, SHOVELS, PRUNERS, WEED-EATERS, LOPPERS, ETC. PLASTIC BAGS FOR TRASH WILL BE PROVIDED.

FOR MORE INFORMATION, CALL OR EMAIL debhmarabians@verizon.net

DEB 817-919-4121

## **DIRECTIONS:**

EAST SIDE OF 2499 AT THE NEW BRIDGE, NORTH OF PILOT KNOLL PARK

Join us for the

# 2022 Holiday Grease Roundup

Cose the Grease

Recolección de Grasa de Festividades 2022

Don't pour your grease down the drain. Recycle it for free instead! No tire los restos de grasa de la cocina por el desagüe! Recíclela gratis.



# City Facilities for Recycling Instalaciones de la Ciudad para reciclaje

400 Woodland Drive Copper Canyon, TX 75077



Collection Hours / Horario de Recolección 24/7

# CLEAN UP AND GREEN UP! RECYCLING COLLECTION EVENT

# FREE DROP-OFF FOR COPPER CANYON RESIDENTS

(Proof of Residency Required)

When:

Saturday, October 1st, 2022

Time:

8:00am to 12pm

Where:

Copper Canyon Town Hall, 400 Woodland Drive

# STE

#### HOUSEHOLD HAZARDOUS WASTE

 Aerosols, Flammables, Toxic Liquids, Toxic Solids, Corrosives Acidic, Corrosive Basic, Oxidizers, Batteries, Cylinders-Propane, Paints, Used Oils



#### **ELECTRONIC WASTE/UNIVERSAL WASTE**

Televisions, Computers, Monitors, Laptops, Handled Computers, Keyboards & Mice,
 Scanners/Printers/Copiers, Fax Machines, Telephones, Microwave Ovens, VCR's, CD Players, Stereos,
 Related Cables, Florescent Straight Tubes and Compact Lamp (CFL's)



#### HOUSEHOLD WHITE GOODS

Water Heaters, Washers/Dryers, Refrigerators, Freezers, Small Metal Scrap



#### **TIRE RECOVERY**

Car Tires, Light Truck Tires





On-site secured document destruction





## Cleanup (& Shredding) Day October 1, 2022

## **Town of Copper Canyon Cleanup Day**

Saturday, October 1, 2022 8:00 am to 11:30 am

#### **Shredding and Household Hazardous Waste (HHW)**

#### **HHW - ACCEPTABLE ITEMS:**

Household Hazardous Waste

Paint: latex, oil-based

Paint-thinners, gasoline, solvents, kerosene

- ·Cooking oils
- ·Oil, petroleum-based lubricants, automotive fluids
- Ethylene glycol, antifreeze
- ·Yard chemicals: pesticides, herbicides, fertilizers
- ·Aerosols
- ·Mercury and mercury equipment
- ·Batteries: lead acid, alkaline, NiCad
- ·Light bulbs: fluorescents, compact fluorescents (CFL), high-intensity
- ·HID Lamps
- ·Pool chemicals
- ·Cleaners: acidic & basic, bleach, ammonia, drain openers, soaps
- Resins & epoxy

- ·Medical Sharps and Medical Waste
- ·Propane, helium, and freon cylinders

#### Electronic Waste

- ·Televisions, Monitors, VCRs, DVD players
- ·Computers, Laptops, Handhelds, iPads
- ·Telephones, Fax Machines
- ·Keyboards & Mice
- ·Scanners, Printers, Copiers

#### **HHW - UNACCEPTABLE WASTE:**

- ·Commercially-generated HHW or Electronics
- ·Radioactive compounds
- ·Smoke detectors
- ·Ammunition
- ·Explosives
- ·Tires
- ·Asbestos
- ·PCBs (polychlorinated biphenyls)
- ·Pharmaceuticals or controlled substances
- ·Biological or infectious wastes
- ·Fire Extinguishers
- ·Leaking or Unidentified Containers

#### Additional Items NOT accepted:

·Furniture (goes to **regular trash**)

- ·Appliances (goes to **regular trash**)
- ·Dried paint (goes to **regular trash**)
- ·Empty containers (goes to **regular trash**)

## TEXAS COMMISSION ON ENVIRONMENTAL QUALITY

Section A: Cor	ntact Information	
	below, updating the program contact if needed. Im Manager at recycle@tceq.texas.gov	
Report Contact: Cheryl Brock Same as Program Contact? 🖂 Yes 🗌 N		
Address: 551 Huffines Blvd.	City, ZIP: Lewisville TX 75059	
Phone Number: 469-451-3721	Email: Cbrock@republicservices.com	
Program Contact: Cheryl Brock	New Contact? ☐ Yes ☒ No	
Address: Same	City, ZIP:	
Phone Number:	Email: Same	
Section B: Collection	on Event Information	
Instructions: Complete the information	below for the program(s) being reported	
Calendar Year Being Reported: 2022	Multiple Events or Programs Reported?  ☐ Yes ⊠ No	
Event Types Included in Report:  ☐ Permanent Facility ☐ Collection Event ☐ Po	int-of-Generation Collection	
Name and address of permanent facility or facilit Attach a list if necessary	ies being reported for:	
Address and date of collection event(s) or commu Town of Copper Canyon – 400 Woodland Drive -	nnity(s) for point-of-generation: - Copper Canyon – "October 2, 2021"	
Material received from another HHW program during reporting year? ☐ Yes ☒ No	If "Yes" List:	
Material transferred to another HHW program during reporting year? ☐ Yes ☒ No	If "Yes" List:	
If you have questions on how to fill out this Waste program, please contact us at 512-23 review their personal information that the agency in their information corrected. To review such info	<b>9-3143.</b> Individuals are entitled to request and gathers on its forms. They may also have any errors	
	ollection Amounts	
Instructions: Complete this section designating <b>p</b> management. Note: <i>if materials offered for reuse</i>	<b>ounds</b> collected for the following categories and the were not itemized, complete as best estimate or in	

#### Section C: Collection Amounts

total pounds offered at the bottom.

Material Type	Materi	Material Collected			Mater	Material Management		
	Permanent Facility	Collection Event (Mobile or 1-Day)	Point-of-Generation	Received from other HHW program(s)	Offered for Reuse at Event or Facility	Recycled (including energy recovery)	Disposed	Transferred to other HHW program (s)
1. Flammables / cylinders		983				983		
2. Corrosives		45					45	
3. Oxidizers		25					25	
4. Pesticides, Herbicides, Fertilizers		450					450	
5. Batteries / ewaste		121				121		
6. Automotive Fluids*		1,900				1,900		
7. Oil Filters		52				52		
8. Paint/Paint-related		1,200				1,200		
9. Used Electronics		1,109				1,109		
10. CFLs & Mercury- Containing Equipment		111				111		
11. Other: Latex / Non-haz		3,820				500	3,320	
TOTAL		9,816 lbs				5,976 lbs	3,840 lbs	

## To Submit Your Report

Email this report to <a href="mailto:recycle@tceq.texas.gov">recycle@tceq.texas.gov</a> by April 1 of each year.

<sup>\*</sup>Reporting information provided here does not substitute for direct reporting to the Used Oil Program.



# COPPER CANYON STORMWATER MANAGEMENT PROGRAM **ANNUAL REPORT FORM**

MCM:		Illicit Discharge Detection and Elimination				
ВМ	P Title:	Illicit Discharge Ordinance				
Responsible Department:		Town Administrator and Town	Engineer			
Med	asurable Goal:	Year 4 – Inspect 100% of illicit discharges located or reported. Provide point of contact to received reports of illic discharges. Investigate 100% of complaints or reports received.				
1.	Was the measurable goal accomp (a) If so, explain what was done to	• •	Yes ⊠ al.	No □		
	This year there were no illicit disch crossings for any type of illicit disc	•	own actively insp	oects culvert		
	(b) If not, why was the measurable	goal not accomplished?				
2.	Was this BMP appropriate to mee	t the intended MCM(s)?	Yes ⊠	No □		
3.	Was this BMP considered to be suc (a) Please explain.	ccessful?	Yes ⊠	No □		
	Adopting the illicit discharge ordin discharges, and illegal dumping, a	-	•			
4.	Are any changes to this BMP reconterm?	nmended for the next permit	Yes □	No ⊠		
	(a) If so, please explain.					
5.	Will a Notice of Change (NOC) be	e issued for this BMP?	Yes □	No ⊠		



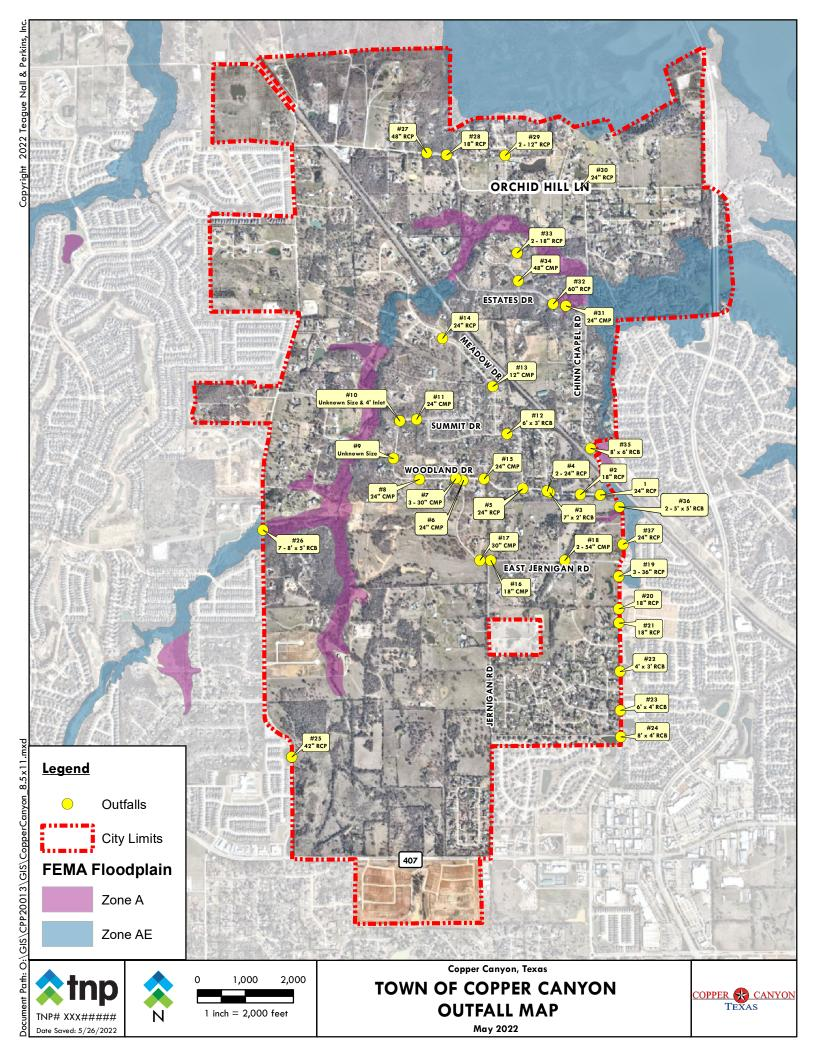
# COPPER CANYON STORMWATER MANAGEMENT PROGRAM **ANNUAL REPORT FORM**

MCM:		Illicit Discharge Detection and	Illicit Discharge Detection and Elimination				
BMP Title:		Dry Weather Screening	Dry Weather Screening				
Res	ponsible Department:	Town Engineer					
Me	asurable Goal:	Year 4 — Visually inspect culvert crossings once per year.					
1.	(a) If so, explain what was do The Town performed dry wea	complished for this permit year?  ne to accomplish the measurable go- ther field screenings at 37 culvert cr ventory checklist form was used to de	ossings within the				
	(b) If not, why was the measur	able goal not accomplished?					
2.	Was this BMP appropriate to	meet the intended MCM(s)?	Yes ⊠	No □			
3.	Was this BMP considered to b (a) Please explain.	e successful?	Yes ⊠	No □			
	The inventory checklist developed by the Center for Watershed Protection is a comprehenwater quality review form and has several stormwater quality criteria to assist with the dweather screening. The dry weather screening is an effective way to identify potential podischarges to the MS4.		h the dry				
4.	Are any changes to this BMP r term?	ecommended for the next permit	Yes □	No ⊠			
	(a) If so, please explain.						
5	Will a Notice of Change (NO	C) he issued for this RMP2	Yas □	No ⊠			



# COPPER CANYON STORMWATER MANAGEMENT PROGRAM TEXAS **ANNUAL REPORT FORM**

MCM:		Illicit Discharge Detection and Elimination				
BMP Title:		Storm Sewer Map				
Res	sponsible Department:	Town Engineer				
Me	asurable Goal:	<u>Year 4</u> — Annually update the	storm drainage	system map.		
1.		to accomplish the measurable go		No □		
	<u> </u>	ed on the dry weather screening. be updated with new developmen				
	(b) If not, why was the measurab	le goal not accomplished?				
2.	Was this BMP appropriate to me	eet the intended MCM(s)?	Yes ⊠	No □		
3.	Was this BMP considered to be (a) Please explain.	successful?	Yes ⊠	No □		
	The Town has successfully mappe location of illicit discharges withi	ed 100% of the Town outfalls. The n the Town.	map can be use	ed to track		
4.	Are any changes to this BMP recterm?	ommended for the next permit	Yes □	No ⊠		
	(a) If so, please explain.					
5.	Will a Notice of Change (NOC)	be issued for this BMP?	Yes □	No ⊠		





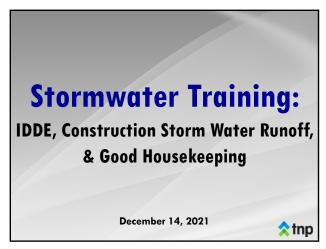
MCM: BMP Title: Responsible Department: Measurable Goal:		Illicit Discharge Detection and Elimination  Education and Training on Illicit Discharges		
		$\underline{\text{Year 4}}$ — Provide annual IDDE training at least once a year for designate Town staff and new hires.		
		1.	Was the measurable goal accomp (a) If so, explain what was done to Training was designated for Year training in Year 3 on December 14	accomplish the measurable go 4, but Copper Canyon's Town E
	Year 5.	, 2021. The Town Engineer will	anena sioniiwai	er nammg m
	(b) If not, why was the measurable	goal not accomplished?		
2.	Was this BMP appropriate to mee	t the intended MCM(s)?	Yes ⊠	No □
3.	Was this BMP considered to be suc (a) Please explain.	ccessful?	Yes ⊠	No □
	Training educates Town employees on how to identify any possible illicit discharges and how to resolve them. Knowing how to respond when discharges happen can result in minimizing pollution to lakes and streams.			
4.	Are any changes to this BMP reconterm?	nmended for the next permit	Yes □	No ⊠
	(a) If so, please explain.			
5.	Will a Notice of Change (NOC) be	e issued for this BMP?	Yes □	No ⊠



# Stormwater Employee Training SIGN IN SHEET

December 14, 2021 TIME: 11:00 AM DATE:

Name	Signature
Brian Roberton	BDZ
Brian Markheim	/parage
CONNIE Sparks	('Sporks
Chris Bell	(Cre hee)
Reta Martin of	
Hoan Mclar 00	Hay McCaull
Denièce Gray	1. Dran
Denny Sawyers	Summy Sommers
DAMA ADAME	Day Control of the Co
Ryon Mitchell	
A. Jran Dina	
Value of A	Johns Harthe TNP
	Olives Harter



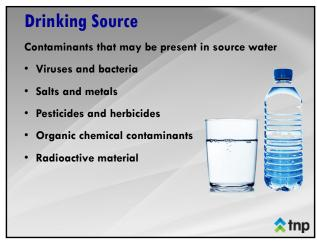




Lewisville Lake Drinking Source for **Providence Village** • 77% of Freshwater **Used Comes From Surface Water Source** 

5

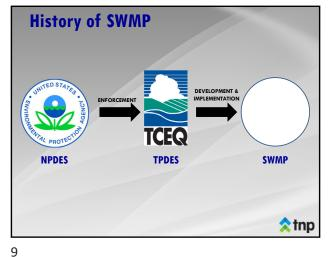


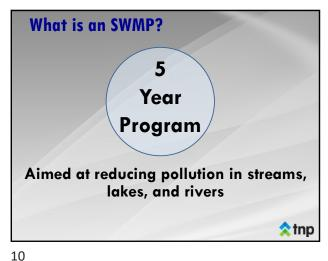


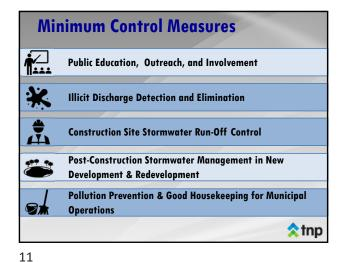
6

5/26/2022

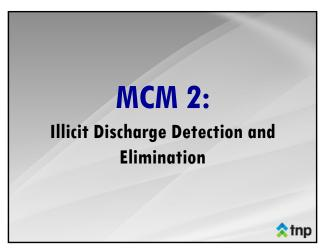








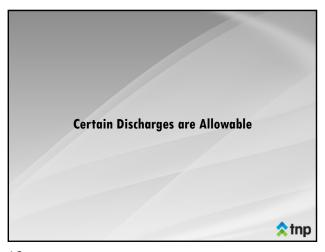




5/26/2022













### **Common Allowable Discharges**

- Water line flushing (non-hyperchlorinated)
- Landscape irrigation
- Diverted stream flows
- Rising ground waters and springs
- Uncontaminated ground water infiltration
- Uncontaminated pumped ground water
- Discharges from potable water sources

- Water from crawl space pumps
- Flows from wetlands and riparian habitats
- Dechlorinated swimming pool discharges
- More listed in Permit TXR040000 Part II. C





20 21





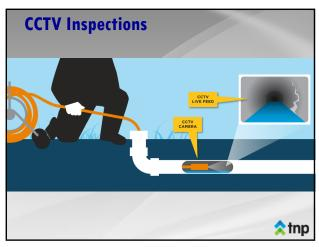
22





24 25

5/26/2022





26





28 29





30 31





32 33





MC	M:	Construction Site Stormwater	Runoff Control	
ВМ	P Title:	Erosion and Sediment Control Or	dinance	
Res	ponsible Department:	Town Administrator and Town E	ngineer	
Measurable Goal:		Year 4 —Inspect 100% of construction sites each year. Inspect 100% of complaints regarding construction sites each year.		
1.	Was the measurable goal accomp		Yes ⊠ ıl.	No 🗆
	The Erosion and Sediment Control Town has inspected 100% of activ		4 under the last p	permit term. The
(b) If not, why was the measurable goal not accomplished?				
2.	Was this BMP appropriate to mee	t the intended MCM(s)?	Yes ⊠	No □
3.	Was this BMP considered to be suc (a) Please explain.	ccessful?	Yes ⊠	No □
	It is important for the Town to be a on construction sites. Proper storm pollution from site runoff.	·		
4.	Are any changes to this BMP reconterm?	nmended for the next permit	Yes □	No ⊠
	(a) If so, please explain.			
5.	Will a Notice of Change (NOC) be	e issued for this BMP?	Yes □	No ⊠



### 2022 Construction Inspection Reports

### **Construction Sites Inspected**

Vickery	Park
---------	------

Copper Creek

**Boots Ranch** 

Williams Ranch

Construction Inspections are retained onsite at Town of Copper Canyon Town Hall.



MCM:		Construction Site Stormwater Runoff Control		
ВМ	P Title:	Construction Site SWPPP Review		
Res	ponsible Department:	Town Administrator and Town	Engineer	
Me	asurable Goal:	Year 4 – Administer the construction plan review process for 100% of new regulated construction projects.		
Was the measurable goal accom     (a) If so, explain what was done     The Town has administered the coconstruction projects.		o accomplish the measurable go		No □ regulated
	(b) If not, why was the measurabl	e goal not accomplished?		
2.	Was this BMP appropriate to me	et the intended MCM(s)?	Yes ⊠	No □
3.	Was this BMP considered to be su (a) Please explain.	uccessful?	Yes ⊠	No □
	It is important to ensure the new construction site control measures.	levelopments or redevelopments	contain appropr	iate site-specific
4.	Are any changes to this BMP reco	mmended for the next permit	Yes □	No ⊠
	(a) If so, please explain.			
5.	Will a Notice of Change (NOC) b	pe issued for this BMP?	Yes □	No ⊠

# Town of COPPER CANYON

### 2022 Construction Plan Review

### **Plans Reviewed**

Review plans include small and large construction

- 1. 1 Blackjack
- 2. 115 Quiet Hill
- 3. 480 Copper Canyon
- 4. 1631 Copper Canyon
- 5. Tranquility
- 6. Williams Ranch

Construction Plan Reviews are retained onsite at Town of Copper Canyon Town Hall.



MC	M:	Construction Site Stormwater	Runoff Control	
ВМ	P Title:	Construction Site Inspections		
Res	ponsible Department:	Town Administrator and Town	Engineer	
Measurable Goal:		$\underline{Year\ 4}$ – Inspect 100% of construction sites each year. Inspect 100% of complaints regarding construction sites each year.		
1.	Was the measurable goal accomp	accomplish the measurable god		No 🗆
	The Town has performed 100% of resolved in a timely manner.	active construction sites. Inspect	ions have been doo	cumented and
(b) If not, why was the measurable goal not accomplished?				
2.	Was this BMP appropriate to mee	t the intended MCM(s)?	Yes ⊠	No □
3.	Was this BMP considered to be suc (a) Please explain.	ccessful?	Yes ⊠	No □
	It is important to ensure active consciontrols in order to prevent pollute construction.			
4.	Are any changes to this BMP reconterm?	nmended for the next permit	Yes □	No ⊠
	(a) If so, please explain.			
5.	Will a Notice of Change (NOC) be	e issued for this BMP?	Yes □	No ⊠



### 2022 Construction Inspection Reports

### **Construction Sites Inspected**

Vickery	Park
---------	------

Copper Creek

**Boots Ranch** 

Williams Ranch

Construction Inspections are retained onsite at Town of Copper Canyon Town Hall.



MCM:  BMP Title:  Responsible Department:  Measurable Goal:  1. Was the measurable goal accompand (a) If so, explain what was done to		Construction Site Stormwater Runoff Control  Construction Stormwater Training			
					Town Engineer
		Year 4 — Provide annual construction stormwater training at least once a year for designated Town staff and new hires.			
		•	Yes □ goal.	No ⊠	
	(b) If not, why was the measurable goal not accomplished?				
	Stormwater Training will be cond attended training in Year 3 on De stormwater, and good housekeep	ucted for the Town Engineer in ecember 14, 2021, discussing t		•	
2.	Was this BMP appropriate to me	et the intended MCM(s)?	Yes ⊠	No □	
3.	Was this BMP considered to be so (a) Please explain.	uccessful?	Yes ⊠	No □	
It is important for construction site procedures to enforce proper stormwater practices on construction sites.		•	n ordinance in ord	der to ensure	
4.	Are any changes to this BMP reco	ommended for the next	Yes □	No ⊠	
	(a) If so, please explain.				
5.	Will a Notice of Change (NOC) k	pe issued for this BMP?	Yes □	No ⊠	



MCM: BMP Title:		Construction Site Stormwater Runoff Control  Contractor Comment		
Measurable Goal:		<u>Year 4</u> – Address 100% of complaints or comments received from construction contractors.		
1.	Was the measurable goal accom	to accomplish the measurable		No □
The Town provides a contact no proper stormwater practices documented and attached with		ing active construction sites. Pre		
	(b) If not, why was the measurab	able goal not accomplished?		
2.	2. Was this BMP appropriate to meet the intended MCM(s)?		Yes ⊠	No □
3.	Was this BMP considered to be successful? Yes ⊠ No (a) Please explain.		No □	
	Providing contractors, a contact number to discuss stormwater issues allo comments ensuring construction requirements are met.		sues allows for sta	ff to address
4.	Are any changes to this BMP recopermit term?	ommended for the next	Yes □	No ⊠
	(a) If so, please explain.			
5. Will a Notice of Change (NOC) be issued for this BMP?		Yes □	No ⊠	



MC	M:	Post — Construction Stormw New Development and Rec		tin
BMP Title: Responsible Department: Measurable Goal:		Post-Construction Stormwater	Requirement	
		Town Administrator		
		$\underline{\underline{Year\ 4}}$ – Investigate 100% of post-construction violations or complaints.		
1.	Was the measurable goal accomp (a) If so, explain what was done t	•	Yes ⊠ goal.	No □
	The Post-Construction Stormwater Currently, there is no post-construction is constructed the Town will inspec	ction BMPs to inspect. Once the		•
	(b) If not, why was the measurable	e goal not accomplished?		
2.	Was this BMP appropriate to med	et the intended MCM(s)?	Yes ⊠	No □
3.	Was this BMP considered to be su (a) Please explain.	uccessful?	Yes ⊠	No □
It is important the Town be able to enforce the post-construction required development, and renewed development sites, so that stormwater politerm and that the post-construction controls work properly.				
4.	Are any changes to this BMP reco permit term?	mmended for the next	Yes □	No ⊠
	(a) If so, please explain.			-
5.	Will a Notice of Change (NOC) h	ne issued for this BMP?	Yes □	No ⊠



MC	M:	Post – Construction Stormwat New Development and Redev		in
ВМ	P Title:	Long-Term Maintenance of Post-	-Construction Stor	mwater Control
Res	ponsible Department:	Town Administrator and Town	Engineer	
Measurable Goal:		Year 4 – Implement maintenance plans for 100% of new owners or operators once post-construction BMPs is installed.		
1.	Was the measurable goal accomp (a) If so, explain what was done t		Yes ⊠ oal.	No □
	(b) If not, why was the measurable			
	The Post-Construction Stormwater requirement was adopted in 2014 under the last permit term. The Town drafted a long-term maintenance agreement for new owners/operators for post-construction BMPs and is sill in the process of developing long-term maintenance plans.			
2.	Was this BMP appropriate to mee	et the intended MCM(s)?	Yes ⊠	No □
3.	Was this BMP considered to be su (a) Please explain.	occessful?	Yes ⊠	No □
	It is important the Town be able to enforce the post-construction requirements for new development, and renewed development sites, so that stormwater pollutants are reduced for term and that the post-construction controls work properly.			
4.	Are any changes to this BMP reco	mmended for the next	Yes □	No ⊠
	(a) If so, please explain.			
5.	Will a Notice of Change (NOC) b	e issued for this BMP?	Yes □	No ⊠

STATE OF TEXAS §	NETENITION EAGUITY MAINTENIANIOE A ODEEMENT		
COUNTY OF DENTON §	DETENTION FACILITY MAINTENANCE AGREEMENT		
Effective Date by and between rule municipality, and	Maintenance Agreement ("Agreement") is made as of the een the Town of Copper Canyon ("Town"), a Texas home ("Owner"), a Town and Owner are collectively referred to herein as arty.		
	RECITALS		
	ne owner of the property described and depicted on <b>Exhibit</b> orated herein by reference ("the Property"); and,		
WHEREAS, Owner desires to develop the Property and has prepared and submitted to Town an application to subdivide the Property into two or more lots pursuant to Town's subdivision regulations, said development to be known as, an addition to the Town of Copper Canyon, Texas ("the Development"); and			
WHEREAS, in order to comply with Town's ordinances and design standards relating to the drainage of surface water in association with the Development, Owner proposes to dedicate to Town a drainage easement which extends around a detention area, as shown on <b>Exhibit B</b> , attached hereto and incorporated herein by reference ("the Detention Facility"); and			
WHEREAS, the Parties desire to set forth their agreement relating to the maintenance and operation of the Detention Facility;			
	consideration of TEN DOLLARS (\$10.00) and other good e receipt and sufficiency of which is hereby acknowledged,		
approved by Town, Owner signal Facility and associated are accordance with the Town's Such maintenance shall incluve year account to a proper heigh debris, and other waste mater other accumulation of material	construction in accordance with the plans and specifications hall maintain at Owner's sole cost and expense the Detention ea in the drainage easement depicted on <b>Exhibit A</b> in ordinances and regulations, as amended from time to time. Indee, but not be limited to, mowing of grass, weeds, and other it in accordance with applicable ordinances, removal of trash, erials, including dead animals, and the removal of silt, dirt, and talls from time to time so that the Detention Facility continues surface water at the rate and at the volumes set forth in the for the Detention Facility.		
	ention Facilities due to lack of maintenance, the stagnant water mosquito infestation in accordance with the Town's current		
	 Initial		

The Town shall require that operation and maintenance performed in the Detention Facility is documented and retained on site, such as at the offices of the Owner or operator, and made available for review by the Town upon request.

- 2. Owner grants to Town and its authorized contractors, agents and employees the right to enter upon and cross the Property for the purpose of providing ingress and egress to, and inspecting the Detention Facility and associated area in the drainage easement to determine compliance with City's ordinances, and to verify the safe and proper operation of the Detention Facility and associated area in the drainage easement.
- 3. If Owner fails or refuses to correct any deficiencies, perform any maintenance, or make any repairs and/or improvements to the Detention Facility and/or associated areas, which are necessary in the reasonable opinion of Town to (a) bring the Detention Facility into compliance with Town's then current property maintenance standards for such facilities or (b) to perform such work as necessary to return the Detention Facility to a condition where it functions in accordance with the original Town-approved design for receipt, detention, and drainage of surface waters, within 60 days after being directed in writing by Town to correct such deficiencies, perform such maintenance, or make such repairs and/or improvements, then Town may, but is not required to, enter in and upon the Detention Facility, inspect, and correct such deficiencies, perform such maintenance and/or make such repairs and/or improvements or cause same to be done on behalf of and at the expense of Owner. Town shall invoice Owner for the cost of such work and Owner shall pay said costs not later than thirty (30) days after receipt of such invoice. If Owner fails to timely remit payment to Town for said work, Town may impress a priority lien for the cost of such work upon the Property in order to secure reimbursement for such cost to Town. Such lien shall be perfected by filing in the office of the County Clerk of Denton County, Texas, an affidavit identifying the Property to be charged with such lien, stating the amount thereof, and making reference to this Agreement. Owner hereby acknowledges and agrees that the Detention Facility constitutes an improvement necessary for the use and development of the Property and the work performed to operate, maintain, and repair the Detention Facility shall be deemed to constitute improvements to the Property generally. In addition to the right to place a lien on the Property or any portion thereof, Town shall have the right to seek and enforce any and all other remedies available to it by law, including specific performance.
- 4. Owner hereby agrees to indemnify, hold harmless and defend Town, its officers, employees, and agents, from and against all costs, expenses, losses, damages, claims or causes of action whatsoever arising, or which might arise, from the failure of Owner or any future owners of all or any portion of the Property to maintain the Detention Facility and associated areas in accordance herewith, or as a result of any damages caused to person or property (real or personal) due to (1) flooding of the Detention Facility and/or any related components, (2) slope failure of any part of the Detention Facility, and/or (3) any failure of the Detention Facility to operate in a manner consistent with its design purpose and/or Town criteria hereunder resulting in claims for the flooding of the Property of other real property located up-gradient or down-gradient of the Detention Facility. Initial

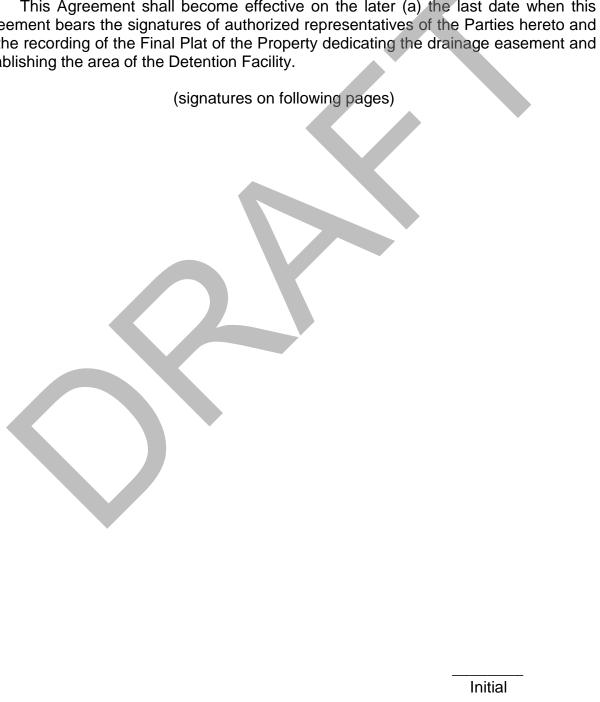
- 5. Notwithstanding Town's approval of the plans and specifications for the Detention Facility in association with subdivision and development of the Property, Town shall bear no responsibility as to the design, operation and/or maintenance of the Detention Facility nor shall Town be held liable for any costs, expenses, losses, damages, claims or causes of action arising from any negligent act of Owner in the design, operation or maintenance of the facility.
- 6. Owner covenants and agrees that no habitable building shall be erected within the Detention Facility or drainage easement depicted on **Exhibit B**, but this paragraph shall not preclude construction of other improvements within the drainage easement that do not impede drainage subject to written approval of the Town Manager or designee, which shall not be unreasonably withheld.
- Owner covenants and agrees that no habitable building shall be erected on any 7. portion of the Property abutting the drainage easement which shall have a finished floor at an elevation less than that designated by the Engineer of Record for the Development, which finished floor shall not be lower than the maximum design depth of the water which may be retained in the Detention Facility.
- The provisions of this Agreement are hereby declared covenants running with the 8. Property and are fully binding on Owner and each and every subsequent Owner of all or any portion of the Property but only during the term of such party's ownership thereof (except with respect to defaults that occur during the term of such person's ownership) and shall be binding on all successors, heirs, and assigns of Owner which acquire any right, title, or interest in or to the Property, or any part thereof. Any person who acquires any right, title, or interest in or to the Property, or any part hereof, thereby agrees and covenants to abide by and fully perform the provisions of this Agreement with respect to the right, title or interest in such Property, but only during the period of its ownership of such interest in the Property. Owner and every subsequent owner of any portion of the Property shall be jointly and severally liable to Town for the obligations of Owner as set forth in this Agreement for all obligations of Owner that accrue during its ownership. It shall be the sole responsibility of Owner and all subsequent owners of the Property or any portion thereof to establish amongst themselves any covenants. restrictions, and/or agreements setting forth the apportionment of costs for operating, maintaining, and/or repairing the Detention Facility as required by this Agreement and the responsibility for performing any such work. Notwithstanding any such covenants, restrictions, or agreements, Town shall have the right to seek enforcement of the obligations set forth in this Agreement against one, some, or all of such owners of the Property or any portion thereof.
- 9. Owner acknowledges that by entering into this Agreement, Owner, its successors, assigns, vendors, grantees, and/or trustees, shall not construe any language contained herein or in any Exhibits attached hereto as a waiver by Town of any of the requirements of the Town's Comprehensive Zoning Ordinance, as amended, City's Subdivision Ordinance, as amended, or any other Town ordinance as may be amended or adopted from time to time.

	ıa	

- 10. Owner has been represented, or has been provided an opportunity to be represented, by legal counsel in the negotiation of this Agreement and has been advised, or has had the opportunity to have legal counsel review this Agreement and advise Owner, regarding Owner's rights under Texas and federal law. Owner hereby waives any requirement that Town retain a professional engineer, licensed pursuant to Chapter 1001 of the Texas Occupations Code, to review and determine that the exactions, if any, required by Town in this Agreement, if any, as a condition of development approval, including the terms of this Agreement, are roughly proportional or roughly proportionate to the anticipated impact of Owner's development. Owner specifically reserves its right to appeal the apportionment of municipal infrastructure costs in accordance with § 212.904 of the Texas Local Government Code; however, notwithstanding the foregoing, Owner hereby waives and releases Town from any and all liability under § 212.904 of the Texas Local Government Code, as amended, regarding or related to the cost of those municipal infrastructure improvements required by this Agreement. This Paragraph shall survive the termination of this Agreement.
- 11. To the extent allowed by law, Owner hereby waives any federal constitutional claims and any statutory or state constitutional takings claims under the Texas Constitution and Chapter 395 of the Texas Local Government Code in regard to this Agreement. Both Owner and Town further agree to waive and release all claims one may have against the other related to any and all rough proportionality and individual determination requirements in this agreement, if any, mandated by the United States Supreme Court in *Dolan v. Town of Tigard*, 512 U.S. 374 (1994), and its progeny, as well as any other requirements of a nexus between development conditions and the projected impact of the terms of this Agreement. Owner further acknowledges that the benefits of zoning and platting have been accepted with full knowledge of potential claims and causes of action which may be raised now and in the future, and Owner acknowledges the receipt of good and valuable consideration for the release and waiver of such claims. This Paragraph shall survive the termination of this agreement.
- 12. The signatories hereto shall be subject to all ordinances of Town, whether now existing or in the future arising. This Agreement shall confer no vested rights on the property made subject to this Agreement, or any portion thereof, unless specifically enumerated herein. In addition, nothing contained in this Agreement shall constitute a "permit" as defined in Chapter 245, Texas Local Government Code, and nothing in this Agreement provides Town with fair notice of Owner's project. This Paragraph shall survive the termination of this Agreement.
- 13. In the event any section, subsection, paragraph, sentence, phrase or word herein is held invalid, illegal or unconstitutional, the balance of this Agreement shall be enforceable and shall be enforced as if the parties intended at all times to delete said invalid section, subsection, paragraph, sentence, phrase or word.
- 14. The validity of this Agreement and any of its terms and provisions, as well as the rights and duties of the parties, shall be governed by the laws of the State of Texas; and venue for any action concerning this Agreement shall be in State District Court of Denton County, Texas. The Parties agree to submit to the personal and subject matter jurisdiction of said court.

Initial

- 15. This Agreement embodies the complete agreement of the Parties, superseding all oral or written, previous and contemporary agreements between the parties and relating to the matters in this Agreement, and except as otherwise provided herein cannot be modified without written agreement of the parties to be attached to and made a part of this Agreement.
- 16. The determinations recited and declared in the preambles to this Agreement are hereby incorporated herein as part of this Agreement.
- All exhibits to this Agreement are incorporated herein by reference for all purposes wherever reference is made to the same.
- This Agreement shall become effective on the later (a) the last date when this Agreement bears the signatures of authorized representatives of the Parties hereto and (b) the recording of the Final Plat of the Property dedicating the drainage easement and establishing the area of the Detention Facility.



SIGNED AND AGREED THIS	DAY OF	, 20
	OWNER	
	By:	
	Its:	
THE STATE OF TEXAS §		
COUNTY OF §		
Acknowledged before me, 20, of	by	the , a
		on behalf of said
	Notary Public, State	e of Texas
	My Commission Ex	pires:

### **TOWN OF COPPER CANYON**

By:
, Town Manager
THE STATE OF TEXAS §
COUNTY OF DENTON §
Acknowledged before me, the undersigned authority, this da of, 201, by, Town Manager, Town of Coppe Canyon, a Texas home rule municipality, for and on behalf of said municipality.
Notary Public, State of Texas
My Commission Expires:



MCM: BMP Title: Responsible Department: Measurable Goal:		Pollution Prevention and Good Housekeeping  Appropriate Stormwater Pollution Prevention Controls  Town Administrator  Year 4 — Inspect 100% of municipal operations and maintenance activities each year.							
					1.	Was the measurable goal accomp (a) If so, explain what was done t	o accomplish the measurable go		No □
						The Town has conducted an annual inspection of the Town Hall property. Republic Services disposes or recycles waste from Town hall.			Services
						(b) If not, why was the measurable goal not accomplished?			
2.	Was this BMP appropriate to med	et the intended MCM(s)?	Yes ⊠	No □					
3.	Was this BMP considered to be su (a) Please explain.	occessful?	Yes ⊠	No □					
	Inspecting Town hall and implementing pollution prevention measures can reduce stormwater pollution within the MS4 facilities.								
4.	Are any changes to this BMP reco	mmended for the next	Yes □	No ⊠					
	(a) If so, please explain.								
5.	Will a Notice of Change (NOC) b	ne issued for this BMP?	Yes □	No ⊠					



MCM:		Pollution Prevention and Good Housekeeping							
BMP Title: Responsible Department: Measurable Goal:		Properly Dispose of Waste  Town Engineer  Year 4 — Implement procedures to remove and properly dispose of waste at 100% of municipal facilities.							
					1.	Was the measurable goal accomp (a) If so, explain what was done t	o accomplish the measurable g		No □
						The Town has researched and drafted procedures to remove and properly dispose of waste Town facilities.			e of waste at
	(b) If not, why was the measurable goal not accomplished?								
2.	Was this BMP appropriate to mee	et the intended MCM(s)?	Yes ⊠	No □					
3.	Was this BMP considered to be su (a) Please explain.	uccessful?	Yes ⊠	No □					
	Implementing procedures to properly remove and dispose of waste can reduce the amount of debris that can enter local waterways.								
4.	Are any changes to this BMP reco permit term?	mmended for the next	Yes □	No ⊠					
	(a) If so, please explain.								
5.	Will a Notice of Change (NOC) b	e issued for this BMP?	Yes □	No ⊠					

### STORMWATER BMPS: WASTE MANAGEMENT AND DISPOSAL

#### AFFECTED FACILITIES

These BMPs apply at all municipal and county facilities and operations in the field where any waste, scrap, trash or debris is generated.

#### **BACKGROUND**

Improper storage and handling of solid or liquid wastes can allow toxic compounds, oils and greases, heavy metals, nutrients, suspended solids and other pollutants to enter storm water runoff and snow melt. The discharge of pollutants to storm water from waste handling and disposal can be prevented and reduced by proper storage, handling and management of waste. Reducing waste generation, source reduction, re-use and recycling can also reduce the potential for storm water pollution.

### **BEST MANAGEMENT PRACTICES**

- Keep all trash container lids closed at all times unless adding or removing material.
- All waste receptacles (dumpsters or cans) should be leak-tight with tight-fitting lids or covers. Plastic liners can be used to ensure leak tightness. Return leaking dumpsters to the owner for replacement.
- Never place liquids or liquid-containing wastes in a dumpster or trash receptacle.
- Do not place outdoor waste receptacles near storm drains or ditches unless at a lower elevation.
- Place waste receptacles indoors or under a roof or roof overhang whenever possible.
- Sweep up around outdoor waste containers regularly and immediately before any expected storm event.
- Arrange for wastes to be picked up regularly and disposed at approved disposal facilities. If waste generation exceeds the capacity of waste containers, either obtain more containers or increase the frequency of pick-ups.
- Do not wash out waste containers or dumpsters outdoors. Return dumpsters to the owners for cleaning at the owner's facility. If municipally owned containers must be washed, do so at a sink or floor drain so that wastewater goes to the sanitary sewer.
- When working in the field, place all wastes in appropriate containers in the vicinity of the work site. If no public containers are available, containerize or bag the wastes and bring them back to base for proper placement into containers.
- If wastewater, liquid or liquid, <u>non-hazardous</u> waste is generated at a fixed facility or in the field, it must be disposed into the sanitary sewer (if approved) or collected for transportation to a disposal site that can receive that type of wastewater.

#### REQUIRED STRUCTURES AND EQUIPMENT

- All dumpsters and outdoor waste containers should be leak-tight and equipped with covers. This includes roll-off dumpsters that contain trash or liquid materials that may leak.
- Mark any storm drain inlets at fixed municipal facilities with the "Keep It Clean Storm Drain" marker to notify employees not to dispose of any materials or wastes there.

### INSTALLATIONS REQUIRED DURING NEW CONSTRUCTION OR RENOVATION

- Design new or renovated facilities with waste or trash accumulation areas indoors or under cover and bermed to contain run-off.
- Locate dumpsters on a flat, paved surface and install berms or curbs around the storage area to prevent run-on and run-off.

### REQUIRED EMPLOYEE AND CONTRACTOR TRAINING

- Train all current employees and contractors whose work outdoors generates any waste, scrap, debris or trash on this BMP.
- Train all new hires and job transferees whose work outdoors will generate any waste, scrap, debris or trash on this BMP.
- Conduct refresher training on this BMP for all employees and contractors as needed.
- All contracts must stipulate that contracted employees are trained in stormwater pollution prevention BMPs.
- Train all employees and contractors who might be required to clean up a spill or leak on proper spill clean-up procedures. See *BMP: Spill Clean Up*.
- Train all employees and contractors who work outdoors on good housekeeping and proper storage. (See BMPs: Good Housekeeping & Spill Prevention and Outdoor Container Storage, and Food Service & Waste Handling.)

#### **REQUIRED MAINTENANCE**

- Repair, replace or return any leaking or damaged dumpsters to the waste management company promptly.
- Repair or replace missing or poorly fitted lids or covers on waste receptacles promptly.

### **RECORDS**

- Keep records of all employees trained.
- Keep records on all wastes disposed: hazardous waste manifests, trash removal statements (bills), receipts or invoices from recyclers.

### **REFERENCES**

- 1. Colorado's Phase II Municipal Guidance, October 2001
- 2. California Stormwater BMP Handbook, January 2003
- 3. Knoxville (TN) BMP Manual, Activities & Methods, January 2001
- 4. City of Tacoma: Surface Water Management Manual (Vol. IV Source Control BMPs), January 2003
- 5. Municipal Facility Runoff Control Plan (City of Lakewood, CO)
- 6. Best Management Practices for Industrial Storm Water Pollution Control (Santa Clara Valley, CA)



MCM: BMP Title: Responsible Department: Measurable Goal:		Pollution Prevention and Good Housekeeping  Contractor Requirements and Oversight  Town Engineer  Year 4 – Implement contract requirements to 100% of new contractors.							
					1.	Was the measurable goal accomp (a) If so, explain what was done t	•	Yes ⊠ goal.	No 🗆
						(b) If not, why was the measurable	e goal not accomplished?		
	The Town has drafted contractual requirements for Town-hired contractors. Copper Canyon will continue to revise the draft until it meets the Town's standards.								
2.	Was this BMP appropriate to mee	et the intended MCM(s)?	Yes ⊠	No □					
3.	Was this BMP considered to be su (a) Please explain.	occessful?	Yes ⊠	No □					
Implementing contractual requirements to contractors subject to stormwater requirements ensure that contractors are using the appropriate control measures and standard oper procedures when working within the MS4.									
4.	Are any changes to this BMP reco permit term?	mmended for the next	Yes □	No ⊠					
	(a) If so, please explain.								
	•								
5	Will a Notice of Change (NOC) h	e issued for this RMP2	Yes 🗆	No ⊠					

Contractor Company Name Street Address City, State, Zip Code

**RE:** Contractual Terms & Conditions

To Whom It May Concern:

As a current contract vendor with the Town of Copper Canyon (Town), you are hereby notified that the following has been adopted by the Town and included in the Standard Terms & Conditions:

- COMPLIANCE WITH HEALTH, SAFETY, AND ENVIRONMENTAL REGULATIONS: The Contractor, it's subcontractors, and their respective employees, shall comply fully with all applicable federal, state, and local health, safety, and environmental laws, ordinances, rules and regulations in the performance of the services, including but not limited to those promulgated by the Town and by the Occupational Safety and Health Administration (OSHA). In case of conflict, the most stringent safety requirement shall govern. The Contractor shall indemnify and hold the Town harmless from and against all claims, demands, suits, actions, judgments, fines, penalties and liability of every kind arising from the breach of the Contractor's obligations under this paragraph.
- **ENVIRONMENTAL PROTECTION:** The Contractor shall be in compliance with all applicable standards, orders, or regulations issued pursuant to the mandates of the Clean Air Act (42 (U.S.C. 7401 et seq.) and the Federal Water Pollution Control Act, as amended (33 U.S.C. 1251 et seq.).

We ask all vendors to self-audit your procedures and policies, as well as any sub-contractors, so that these conditions are met while working on any Town property or project.

If you have any questions, please contact our office at (Phone number).

Sincerely,



MCM: BMP Title: Responsible Department: Measurable Goal:		Pollution Prevention and Good Housekeeping  Municipal Employee Training Program  Town Engineer  Year 4 — Provide annual municipal employee training at least once a year for designated staff and new hires.							
					1.	Was the measurable goal accomp (a) If so, explain what was done t	olished for this permit year? o accomplish the measurable goal.	Yes ⊠	No 🗆
						(b) If not, why was the measurable	e goal not accomplished?		
	Stormwater Training will be conducted for the Town Engineer in Year 5. The Town engineer attended training in Year 3 on December 14, 2021, discussing topics of IDDE, construction stormwater, and good housekeeping practices.								
2.	Was this BMP appropriate to med	et the intended MCM(s)?	Yes ⊠	No 🗆					
3.	Was this BMP considered to be su (a) Please explain.	occessful?	Yes ⊠	No □					
	It is important that Town staff is educated on stormwater pollution, so that Town activities for Operation and Maintenance do not contribute to any pollution to the storm drains. Informing storabout common pollutant to stormwater and proper practices, can help reduce stormwater pollutants by identifying any problems as soon as they arise.								
4.	Are any changes to this BMP recopermit term?	mmended for the next	Yes □	No ⊠					
	(a) If so, please explain.								
5.	Will a Notice of Change (NOC) h	ne issued for this RMP?	Yes 🗆	No ⊠					